



# A Timeless Champion

Toyota's Land Cruiser began with the TOYOTA JEEP BJ SERIES in 1951 and by 2019, the global total sales volume reached 10 million units. In 2021 we celebrated the 70th anniversary of the Land Cruiser series.



The Land Cruiser is a vehicle built for every road and to suit every person's life. These vehicles are built to carry anything you need to any part of the world no matter how remote or how tough the roads.

This high level of reliability is the reason why this model has been part of so many families and businesses and will continue to be part of our lives for years to come.







# **Engaging Comfort**

# **Precision for Purpose**

Throughout the cabin, the use of high-quality materials within the switchgear, mode selector, transmission, rotary dials and multi-zone climate control vents is testament to the precision of design in every detail.

# The Right Mix

Using a multi-mix of materials for the cabin interface and inlay panels, the Land Cruiser Prado is built to last. Thicker and more materials are placed across widely-used panels and surfaces such as the door handles and arm rests. Vehicle infotainment and driver information displays come courtesy of either a 7-inch, 8-inch or 12.3-inch TFT Liquid Crystal screens. These combine with additional switches, buttons and dials to complement the user experience and ensure long-term usability.

# **More Space**

7-seat configuration for all models means more passengers yet, the ability to fully retract seats in either row also makes for more options for cargo and luggage. Cargo space extends from a generous 130-litres (with all 7-seats in place) to a cavernous 1 063-litres (with all rear seats folded down).





Lightweight, comfortable seating contoured for support on long drives is easy to clean and maintain. Available in new synthetic leather material or in new eco-friendly SUMITEX, a worlds first PET material that uses 33% PET yarn in its production. The seating is also finished with contoured piping, with ventilation, and heating. Also available in leather and synthetic (ECO leather).

The main infotainment LCD display incorporates all vehicle, comfort, and entertainment functions, including the adoption of wireless Apple CarPlay and Android Auto. With up to six USB ports and wireless Qi charging available, this is complemented by a multi-function steering wheel that allows for control of voice recognition, audio, and telephony.

3 a wo 2 in L, 9,2 20.5 3 a (3)

# **Light Duty**



FOR OVER 70-YEARS





RIES 2009 150 SERIES WAGON



2024 LC PRADO





BJ SERIES 1955 20 SERIES



1960 40 SERIES



1985 70 SERIES WAGON



1990 70 SERIES PRADO

# **Heavy Duty**



2007 70 SERIES



2014 70 SERIES

# LEGENDARY STRENGTH & RELIABILITY

# Station Wagon



7 70 SERIES



0 60 SERIES



1989 80 SERIES

# Station Wagon



1998 100 SERIES



007 200 SERIES




2021 300 SERIES

# Powered to Go Further




The Land Cruiser Prado is driven to perform, whether in the daily flow of the urban jungle or in the most extreme conditions where no roads exist. Reliability remains a key trait of the matched powertrains, now with even more efficiency and versatility. Built upon the new GA-F platform, it provides excellent ride, handling, and comfort on all terrains. It is the most capable Land Cruiser Prado yet.



Each of these engines are engineered to deliver durable performance in all conditions. New ECU and software functionality have been incorporated to communicate with the added security, safety and adaptive driving benefits. Suitable for towing, harsh terrain, stop-go traffic and comfortable cruising, the Land Cruiser Prado's drivetrains retain the maturity that is expected, with new levels of intelligence.

DERIVATIVE	2.8L Diesel	2.4L Turbo Petrol	2.7L Petrol
Engine code	1GD-FTV	T24A-FTS	2TR-FE
Transmission	8-speed Automatic (8 A/T)	8-speed Automatic (8 A/T)	6-speed Automatic (6 A/T)
Fuel type	Diesel	Petrol	Petrol
Fuel tank capacity (L)	110	110	110
Number of cylinders	4 inline	4 inline	4 inline
Displacement (cc)	2755	2393	2693
Maximum power output (kW/hp @ rpm)	150/204 @ 3000-3400	199/271 @ 6000	122/166 @ 5200
Maximum torque (Nm @ rpm)	500 @ 1600-2800	430 @ 1700-3600	246 @ 3800-5500
Emissions standard	EURO 0	EURO 4	EURO 4

\*engine and transmission availability depends on local market. Please contact your official local Toyota distributor.



# Go Anywhere Capability

A new double-wishbone front suspension has been adopted on the new Land Cruiser Prado to enhance road-holding and off-road performance.



# Stabiliser Disconnect Mechanism (SDM)

The suspension has been developed with a new feature - the Stabiliser Disconnect Mechanism (SDM). This is a new anti-roll bar system with the ability to manually disconnect the stabiliser bar depending on the driving conditions. At the push of a button just below the gear selector, the anti-roll bar stabiliser can be locked (for more stable on-road comfort) or unlocked (when increased wheel articulation is required on rougher terrain.)


# Drive Mode Selector | Multi-terrain Selector (MTS)

Adding to the Land Cruiser Prado's mountainconquering prowess, the driver is able to select from up to eight drive modes.

MTS further allows for up to six terrain settings, each of which, revises the powertrain, braking, steering, stability control and all-wheel drive systems to increase the vehicle's desired ability. Traction and performance is maximised in these situations.

# **Electric Power Steering (EPS)**

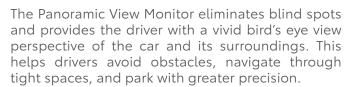
For the first time in its history, the new Land Cruiser Prado is equipped with Electric Power Steering (EPS) system. The new EPS enhances driver control and refinement. The system measures driver's steering force and adds suitable assistance torque to reduce driver's steering effort. The new system provides electric power only when needed, reducing power consumption when steering wheel operations are least required such as when idling or driving in a straight line.



# **Uncompromising Safety**

# Panoramic View Monitor 360°

The Panoramic View Monitor on the Land Cruiser Prado provides drivers with a comprehensive and seamless view of their vehicle's surroundings using multiple cameras strategically placed around the vehicle to create a composite, bird's-eye view / panoramic image, typically displayed on the central screen.



# Downhill Assist Control (DAC)

DAC (Downhill Assist Control) is an off-road adaptive speed control for steep gradients. It makes easy work of tricky, loose-surface descents. Whether you're traveling forwards or backwards, Downhill Assist Control maintains speed and control.

# **Crawl Control**

Crawl Control is designed for driving on difficult terrain at low speeds. It assists the driver by controlling acceleration and braking, allowing the driver to focus on steering.

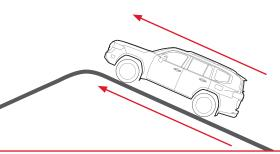






# Hill Assist Control (HAC)

Prevents the vehicle from rolling back by applying the brakes automatically for approximately 2 sec.



# **Up to 8 Airbags**

The new Land Cruiser Prado is available with up to 8 SRS Airbags to help reduce the impact / harm to occupants in the case of a serious collision. These include:

- Driver and Passenger (FR)
- Driver and Passenger knee (FR)
- Side Airbags for Driver and Passenger (FR)
- Curtain shield airbags (All)
- \*Dependent on grade.

## ALL ROUNDER

Automatic 2-zone Air Conditioner (A/C) Rear automatic Air Conditioner (A/C) Fabric seats All auto electric windows with jam protection Wireless central and power door lock/unlock Steering wheel controls (Radio, Board Computer)

Driver seat height adjustment All seats USB charging sockets, 6 total 12V accessories socket, 2 total Spare tire (rear under)

Alloy wheels 18" (tire 265/65 R18)

LED Bi-tone headlamps, auto leveling

LED front fog lamps

LED daytime running lamps

LED rear combination lamps LED High mount stopping lamp

Exterior

Smart entry system (keyless entry) Push start/stop system

Outside mirrors electric foldable, adjustable, heated Silver front grill

Side steps

Mud guards

ABS - Anti-lock Braking System

VSC - Vehicle Stability Control

EBD - Electronic Brakeforce Distribution HAC - Hill-start Assist Control, automatic

DAC - Downhill Assist Control Crawl Control - off-road assistance system

Driver and Passenger Airbags (front)

Driver and passenger knee airbags

Side airbags for driver and passengers Curtain shield airbags for all passengers

## echnical

8" multimedia touch screen (Infotainment) Android Auto and Apple CarPlay compatibility Reversing camera with washer 6 speakers

EPS - Electronic Power Steering

EPB - Electronic Parking Break

ECO driving indicator bar

Multi-information 7" driver color TFT display Dual fuel tanks - 110L total capacity

Stabilizer front and rear

Light Control System

## ALL ROUNDER PLUS on top of ALL ROUNDER

Driver and passenger air conditioned seats

Driver and passenger seat heating, front Power adjustments for driver and passenger seats

Steering wheel covered in leather

Roof Rail (Bridge Type) Shift know with leather details

Leather seats (synthetic)

Rear door with power operation Roof rails

Windows side and rear molding in glossy black

Electrochromic interior rear view mirror

Cruise Control

## ADVENTURE on top of ALL ROUNDER PLUS

Leather seats (authentic leather)

Driver seat lumbar support

Qi wireless charged for compatible mobile phones Interior footwell lightning

Electric steering wheel with tilt & telescopic adjustments

Dark tinted rear side and back glass

Back luggage space guard cover/guard

LED back door lamps Electric rear view mirror

Alloy wheels 18" (tire 265/70 R18)

Adventure style alloys

Gray front grill (Adventure style)

Electric retractable, heated, memory, lamp and camera side mirror

SDM - Stabilizer Disconnect Mechanism Rear differential lock, electrical

Center differential lock with Limited Slip (LSD) 12,3" multimedia touch screen (Infotainment)

10 speakers

Multi-information 12,3" driver color TFT display MTS - Multi Terrain Select, 4 cameras

Panoramic View Monitor, 360

Front and rear parking sensors Electronic camera rear view mirror

HUD - Heads Up Display (projection on windshield) HDMI input

Illuminated entry system

# **Specifications**

## ADVENTURE PLUS on top of ADVENTURE

Rear refrigerator

Rear seats (2nd row) air conditioner Rear seats (2nd row) seat heaters

Rear seats (3rd row) electric folding Power and memory front driver seat

Alloy wheels 20" (tire 265/60 R20)

Rear door with power operation and kick sensor

No towing hitch Rear bumper step guard / protection

Back Door with Kick Sensor Headlamp cleaner (sync to window wipers)

# Technical

Alarm system (anti-theft)

Memory package (seats, steering wheel, outside mirrors)

Headlamp cleaners 14 speakers

No SDM - Stabilizer Disconnect Mechanism

Stabilizer front (arm) and rear





4.920 mm

860



1.980 mm

ENGINE	2.8L Diesel	2.4L Turbo Petrol	2.7L Petrol
DIMENSIONS & WEIGHTS			
Body type	Large SUV	Large SUV	Large SUV
Drive train	All Wheel Drive (4WD)	All Wheel Drive (4WD)	All Wheel Drive (4WD)
Seating capacity	7	7	7
Luggage capacity (L) (all seats folded down)	1063	1063	1063
Kerb weight (kg) min-max	2490	3000	3000
Overall length (mm)	4920	4920	4920
Overall width (mm)	1980	1980	1980
Overall height (mm)	1860	1860	1860
Wheelbase (mm)	2850	2850	2850
Tread (mm) Front	1664	1664	1644
Rear	1668	1668	1648
Overhang (mm) Front	935-950	935-950	935-950
Rear	1140-1145	1140-1205	1140-1145
Min. turning radius (m) - Tire	6	6	6
Min. ground clearance (mm)	230	230	230



# Colours



1L7 - DK. Gray



4V8 - Avant-Garde **Bronze** 



8X0 - Smoky



5C8 - Sand



040 - Super White or 089 - Platinum **Pearl White** 



202 – Black 218 – Attitude Black



2ZC - Sand body with Light Gray Roof.



2ZD - Smoky Blue (8X0) with Light **Gray Roof** 

# OWNING YOUR NEW LAND CRUISER PRADO



This new Toyota model comes with the standard 3 years or 100,000 km manufacturer's warranty, plus an extra 2 years and 50,000 km giving you a total of 5 years or 150,000 km of extended warranty coverage. which covers any defect caused

In addition, a 3 year or 100,000 km paint warranty protects against defects and surface rust caused by a manufacturing fault except load bin's.

Every Toyota commercial vehicle is covered by a 60 months or 150,000 KM - unlimited mileage corrosion-perforation warranty, covering corrosion of body panels caused by a manufacturing fault in materials or workmanship.

Providing the reassurance of Toyota quality, only Genuine and approved components are used on your vehicle. Utilization of Genuine Parts helps you in maximising the life and resell value of your vehicle. Also, all Toyota Genuine Parts sold over the counter are covered by Parts warranty.\*

\*coverage policy (time or distance) country/ product dependent

Toyota strongly discourage the purchase and use of counterfeit products: Counterfeit parts are not made from the same high-quality materials or subject to the same strict quality controls as Toyota genuine products, leading to serious risks for the driver and passengers, as these parts may wear down faster causing car breakdowns or accidents. Also, use of counterfeit parts will result in loss of cover from the manufacturer warranty.

All Toyota vehicles are designed and engineered to minimise maintenance costs. This means fewer parts that require servicing and, equally important, is that Toyota vehicle technology is made easily accessible allowing for quicker service times and competitive prices.

Your dealer offers a range of service plans which can be adapted to your needs. Generally, the service plan covers periodic maintenance operations recomended by the manufacturer, helping you preserve the life and value of your vehicle. The service plan can be extended once the term of the contract expires (time or mileage).



Your Toyota dealership will advise you on your vehicle's service requirements and locations of Authorised Toyota Service Centres. Your vehicle will need a health and safety check at least once a year. While an intermediate check is necessary every year or 10,000 km under normal usage conditions (5,000 km in case of severe usage

Expertly trained technicians using only Geniune Toyota parts will perform your service at the Authorised Toyota service centre nearest you. After a full vehicle inspection the service advisor will advise you on the correct service for your vehicle based on its mileage, age and service history.



Our accessories are designed and manufactured with the same care, quality and attention to detail as Toyota vehicles. Taylor made for your Toyota they add a touch of style, luxury and practicality, they are tested for exceptional durability to enhance the enjoyment of your new vehicle. All accessories are covered by a 1-year warranty.









# Find your nearest Toyota dealership on www.toyota-africa.com/countries Disclaimer: to the best of our knowledge, all information in this brochure is correct at time of going to print. Details of specifications and equipment provided in this brochure are

subject to local conditions and requirements and may, therefore, vary from models available in your area. Please inquire with your local dealership for details on your local specifications and equipment. • Vehicle body colors may differ slightly from the printed photographs in this brochure. • The readability of QR Codes® present in this brochure may differ according to the scanner used if there are any. Toyota cannot be held responsible should your device not be able to read any QR Codes® or interactive content markers.CFAO Automotive reserves the right to alter any details of specifications and equipment without prior notice. • © 2022 CFAO group. • No part of this publication may in any way be reproduced without the prior written approval of CFAO Automotive. Urban Cruiser / CFAO group / DEC 2022

# FOR MORE INFORMATION ABOUT THE TOYOTA LAND CRUISER PRADO SCAN THIS QR CODE



