HIACE

COMMUTER & PANEL VAN








Designed for people, driven by quality.

The globally respected Toyota HIACE has a reputation for reliability and endurance. With sublime functionality and an elegant design, this commuter workhorse is designed for business or pleasure. The HIACE is loved world wide, but treasured locally.

Everyday convenience laced with advanced technology

Overlooking the road ahead has never looked this good, with controls positioned for maximum convenience and operating ease. The command center blends quality and functionality for everyday driving satisfaction.





1. Rearview Mirror

2. Tilt Steering Wheel

For enhanced comfort and control, the steering wheel can be adjusted to suit height and physic of the driver.

3. Audio system

AM/FM radio with CD.


4. Climate Controls

Dial-type climate controls are easy to operate, with buttons for the optional rear defogger and air conditioning positioned in the center.

- 5. Door Trim Pockets
- 6. Cup Holders
- 7. Lower Glove Box
- 8. Driver side pocket

Spacious in every dimension

Whether you're transporting customers, clients or the family, the HIACE provides comfortable seating for all. High-quality materials are used throughout the build, adding a sense of spaciousness, refinement and comfort that embraces your passengers.





1. Easy Walkout Door

High roof models feature a side door height of 1,610mm that makes it easy to enter and exit the vehicle.



2. Side Step

A deep, wide side step makes it easy to enter and exit the vehicle, and provides added security for children and the elderly.



3. Fold-Up seats

Seats in the last row can be folded up and put out of the way, to create a more spacious cargo area for big loads.



4. Rear Cabin Cooling and Heating

Rear passenger comfort is of focus in the HIACE, which is why an under-seat heating unit as well as roof-level air conditioning vents provides all the comfort needed by passengers.



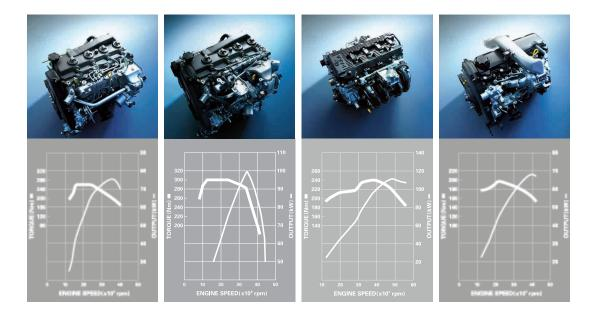
5. Sliding Windows

An easy mechanism for opening and closing the sliding windows provides increased comfort for passengers.



More grunt for your buck

There is a HIACE choice of engine to suit your lifestyle, so when it comes to offering performance and economy, you have the power to go wherever you want to go – even with a full load.



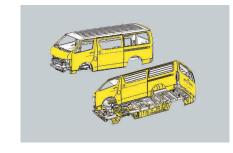
Reliability with lasting value

Built with ruggedness in mind, the HIACE ha proved itself on roads all across the world. Designed to be tough and durable from the ground up, its dependability is legendary...the HIACE is always up for the challenge.



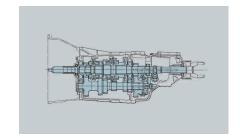
Suspension

A front double-wishbone torsion bar spring suspension and a rear leaf spring suspension provide optimised straight-line stability, ride comfort and versatile load-carrying capacity.



Corrosion Resistance

Corrosion-resistant materials are used in key areas throughout the vehicle to provide long-lastniig protection against rust and corrosion.



Transmission

The manual transmission has been tuned for optimum shifting ease, while the automatic transmission features electronic control for smooth, natural responses. Both types offer outstanding durability.

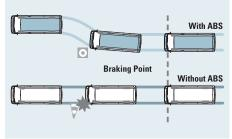
Safety second to none

Safety in this day and age remains a concern to everyone, which is why HIACE incorporates both active and passive measures to help protect the driver and passengers. From excellent visibility that contributes to collision avoidance, to crumple zone construction that helps minimize damage, this is the Toyota commitment to safety.



High-Mount Stop Lamp

A high-mount stop lamp helps alert drivers to the rear when slowing or stopping.



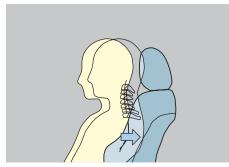
ABS Protection

ABS (Anti-lock Brake System) assists in maintaining vehicle stability and steering response by helping to prevent wheel lock-up during emergency braking.



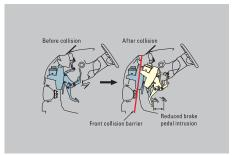
SRS Airbag

Driver and passenger seat SRS (Supplemental Restraint System) airbags.



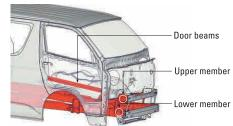
WIL Concept Seat Design

WIL (Whiplash Injury Lessening) concept seat designs helps protect against injury in the event of a low-speed collision from the rear.



Brake Pedal and Steering Shaft Intrusion-Reduction **System with Rotary** Mechanism

The HIACE features a rotary mechanism that helps prevent the brake pedal and steering shaft from injuring the driver in the event of a front-end collision.



Crumple Zone Construction

An ample crumple zone, front upper and lower frame members, and strengthened door beams effectively absorb and disperse the force of impact to help minimise cabin deformation in the even of a collision.

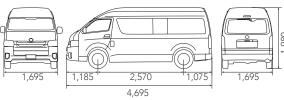


Body styles & dimensions

Standard & Long body







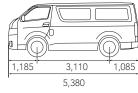
Units: mm

Panel Van











Units: mm

Specifications

Model Info	Hiace
Description	HIACE 2KD 2.5L Wide Body
Model Grade	Deluxe
Model code	KDH222R-LEMDY (A3)
Seating capacity	14
Body type	Mini Bus

	Engine and Drivetr	ain
Engine code		2KD-FTV
Number of cylinders and arrangement		4 - In Line
Fuel system		"Fuel Injection w/ Common Rail"
Engine	Displacement (cm³)	2494
	Capacity (litre)	2.5L
	Bore x Stroke (mm)	92 x 93.8
	Compression ratio	18,5
Transmission		Manual
Gear ratio	1st	4,313
	2nd	2,330
	3rd	1,436
	4th	1,000
	5th	0,838
	Reverse	4,220
Final drive gear ratio		4,100
Rear differential lock - BD20B 4.100		✓
Suspension	Front	Double Wishbone
	Rear	Leaf Spring Rigid Axle
Brakes	Front	Ventilated Disc Brake with Floating Caliper 1-Cylinder
	Rear	Leading-Trailing Drum Brake
Stabilizer system front and rear - Torsioin Bar		✓

Dimensions and Capacities		
Overall vehicle length (mm)	5380	
Overall vehicle width (mm)	1880	
Overall vehicle height (mm)	2285	
Wheelbase (mm)	3110	
Front overhang (mm)	1185	
Rear overhang (mm)	1085	
Approach angle (°)	16,3	
Front Tread (mm)	1655	
Minimum ground clearance (mm)	1650	
Fuel tank size (L)	70	
Gross vehicle weight (kg)	3300	

DELUXE

Interior:

Air conditioner (manual) Clean air filter Front and rear cooler and heater system Seating capacity: total of 15 seats, 5 rows for Standard roof only Seating capacity: total of 16 seats, 5 rows for High roof only Power door lock (front, slide, back) Radio AM/FM, MP3, CD Auxiliary input USB 4 speakers (2 front, 2 rear) Power windows, auto down for driver Fabric seat material Dust protection Glove box Floor mats

Exterior:

Black front bumper Black door handles Headlamp 2-bulb halogen Quarter front and rear sliding windows (glass) fixed glass for High roof Deep grey rear glass Luggage back door, lift up

Safety:

High mount stop light
Fire extinguisher
ABS - Anti-lock Braking System
for Standard roof only
Driver & passenger airbags (SRS)
for Standard roof only
2-point rear seatbelts

Technical:

Steel wheels Tyre dimensions 195 R15C 15X6J Spare tyre

^{*}Disclaimer: Toyota reserves the right to alter any details of specifications and equipment without prior notice. Details of specifications and equipment are also subject to change to suit local country conditions and requirements. Please inquire with your local dealer for details of such changes. Note: Vehicle picture and specifications detailed in this catalogue may vary from models and equipment available in your country. Vehicle body colour may vary slightly from printed photos in this catalogue.

FOR MORE INFORMATION ABOUT NEW TOYOTA VEHICLES, TEST DRIVES, AND QUOTATIONS, PLEASE CONTACT TOYOTA TANZANIA.



